



## NS-TWL120W-01-T



LED Temporary work Light



- 360-degree luminescence, no fan design, adopt efficient ADC12 die-cast aluminum plus surface treatment to accelerate heat dissipation.
- Wide pressure isolating constant current power supply, anti-surge protection of 6000V. The lamp can withstand sudden high voltage.
- Provide socket connector, which can connect 8-10 lamps in series at the same time.
- It can be used as HIGH BAY with spotlights and stainless steel protective cover.
- Use waterproof gasket between lamp cup PC cover, power supply and lamp body connection, which can effectively waterproof, dustproof and anti-mosquito.
- Suitable for outdoor wet or wet places. IP65 waterproof rating.
- Stainless steel hooks are more convenient to use.

### Applications







+1.201.969.5019/323.616.7060(US) 📢 www.nssled.com





### Technical data

Electrical data	
Rated wattage	120-128w
Input Voltage	100-277V AC
Operating frequency	50/60 Hz
Rated power factory	>0.90
Power Efficiency	>0.87
Humidity	< 90%
Ambient temperature	-40~45°C
Replacement conventional lamp power	360W HID
Dimmable	NO

## Light technical data

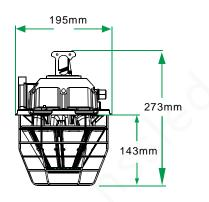
Light Source/Count	455pcs 2835 0.5WSMD
Luminous flux	15000 Lm±10%
Color temperature	WarmWhite:3000 ~ 3,500 K NaturalWhite:4,000 ~ 5,000 K CoolWhite:5,500 ~ 6,500K
Color rendering index Ra	Ra >80
Starting time	0 S
LED Emitter Life	50000hrs
Lifepan of LED Lamp	35000hrs







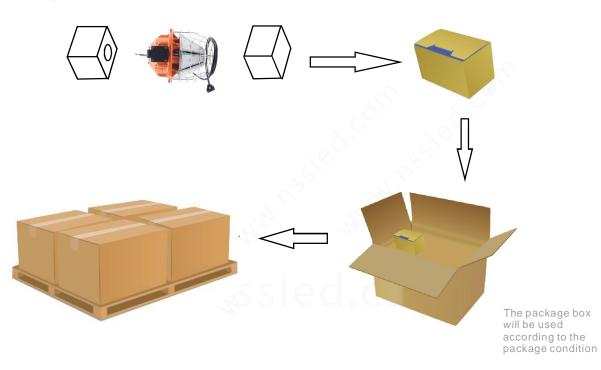
## Dimensions & weight



Overall length	273mm
Diameter	195mm
N. W	2.4kg

## Logistical Data

Package



Packaging unit (Pieces/Unit)	Dimensions	Gross weight	Volume
Small box 1	31*24*24.5cm	2.6Kg	0.018m³
Outer Carton 4	32.5*49.5*51cm	12.5Kg	0.082m <sup>3</sup>

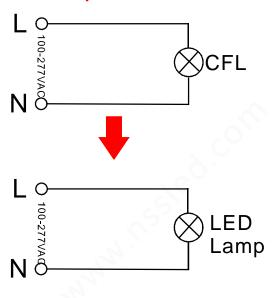




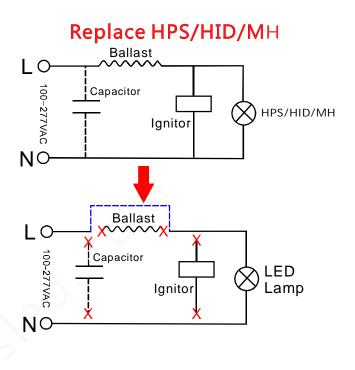


Installation

# **Replace CFL**



Light Distribution diagram



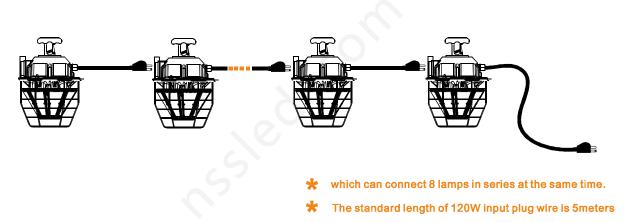
#### CO PLANE ISOLUX DIAGRAM (UNIT: Ix) LUMINOUS INTENSITY DISTRIBUTION DIAGRAM MH(m) 14 18 -/+180 -150 150 22 -120 26 120 30 34 -90 90 38 42 -60 60 UNI T: cd 46 CO/180, 360. 0deg C30/210, 360. 0deg -30 30 C60/240, 360. 0deg 34.0 0.0 0 AVERAGE BEAM ANGLE(10%): 360.0 DEG C90/270, 360. Odeg S(m) 11.0 1.80 8.80 1.40 7.00 0.8800 5.30 0.7000 3.50 0.5300







## Attention(1)



# Attention(2)

Key Benifits of comparíson	LED Temporary work light 120W	HPS/HID/MH Lamp 360W
uminous Flux(Lm)	15000	14400
ficiency(Lm/W)	125	40
etter Color Appearance leasured in color endering index	83	98
de Color Availability CCT(kelvin)	3000-6500	2500
arting Time, Quick Start (min)	0	0
he life of the lamp(H)	35000	5000







HPS/HID/MH Lamp 360W

### Additional product data

LED Temporary work

light 120W

All technical parameters apply to the entire lamp/Due to the complex production process for light-emitting diodes, the typical values shown for the technical LED parameters are purely statistical values that do not necessarily match the actual technical parameters of each individual product, which can vary from the typical value.

### Disclaimer

Q

Subject to change without notice. Errors and omission excepted. Always make sure to use the most recent release.



+1.201.969.5019/323.616.7060(US) www.nssled.com